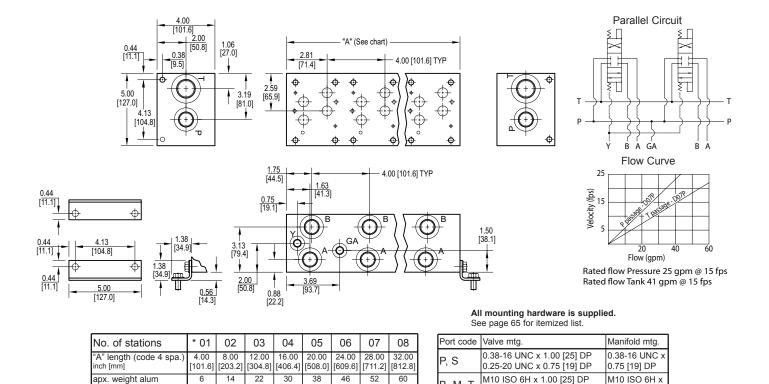


D07 Standard Flow Parallel Circuit Manifold



[21]

[61]

[24]

158

[72]

[27]

180

[82]

B, M, T

[14]

[41]

[17]

[52]

[10]

M6 ISO 6H x 0.75 [19] DP 0.75 [19] DP Specifications, descriptions, and dimensional data are subject to correction or change without notice or incurring obligation. Download latest catalog page revisions at www.daman.com.

Ordering Information

[3]

24

[11]

[6]

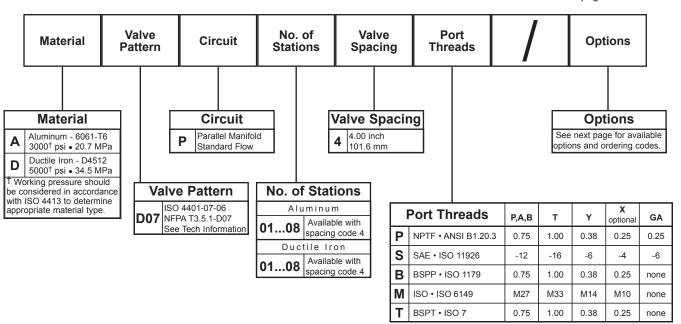
46

[21]

lb [kg]

apx. weight ferrous

For coating options see pages 245-246.



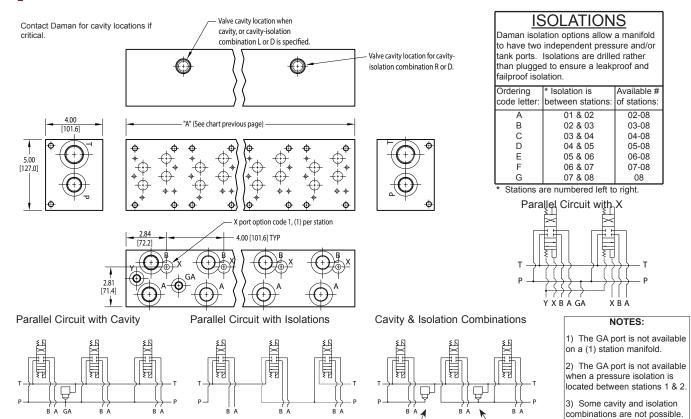
^[31] Length of 01 sta. with "C" relief cavity 5.50 [139.7]. Gauge port not available on 01 station.

Consult factory to determine

availablity.



Options - D07 Standard Flow Parallel Manifold



Option code L

Cavity left of isolation

Option code D includes both cavities

Option code R

Cavity right of isolation

Manifold shown with P isolation between 1

& 2 (PA), and T isolation between 2 & 3 (TB).

Ordering Information

Valves with P in the nose and T out the

